

Fellows' Suite

Also known as Fellows' Drawing and Dining Rooms (FDR)

An all-inclusive space, perfect for intimate dinners for 30 or larger celebrations for up to 70 guests. The adjoining Drawing Room is an attractive room for drinks receptions or, in the summer months, these can be taken outside in the Fellows' Garden.

Cabaret style 30

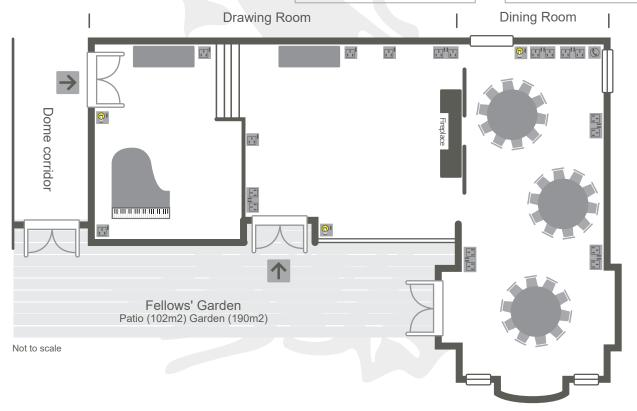
Room dimensions
Drawing Room
14 m x 8 m (112m²)
Dining Room
13.5 m x 6 m (81m²)

A.V. equipment

Portable projector,
screen and audio can
be provide.

KEY

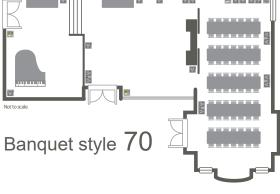
- Light switches
- A.V point
- □□□□ Double plug socket
 - Single plug socket
 - Telephone
 - ↑ Entrance door

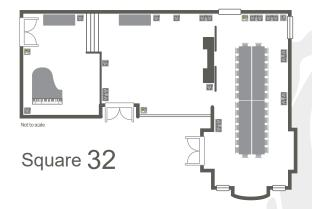


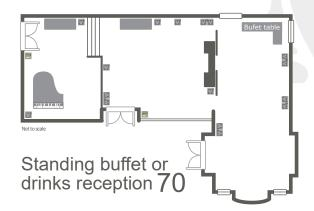
see reverse for additional layout options

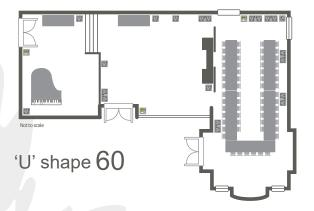
Alternative room layouts

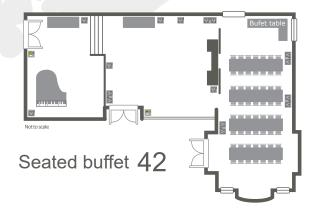








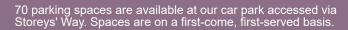




Please contact us for more information on booking these rooms.

events@murrayedwards.cam.ac.uk www.murrayedwardsevents.com

Parking





The Fellows' Suite is located past the entrance to the Dome on the ground floor.

A detailed College map is available on our website, or from the Porters' Lodge.

Fire Assembly Point



In the unlikely event of a fire, please note the Fire Assembly Point is on the front entrance, near the Porters' Lodge.

Other information



These rooms have stepped access. Level access is provided via the Fellows' Garden.